

# Senate Committee on Community, Economic and Recreational Development (CERD)

April 8, 2014

#### **Current Economic Standing**

Pennsylvania is home to nearly
13 million people and is currently the



state economy in the U.S.

Pennsylvania economy is ranked 21st in the world





#### **DCED Mission**

#### The mission of DCED is to...

- foster opportunities for businesses to grow;
- help communities succeed and thrive in a global economy;
- improve the quality of life for Pennsylvania citizens; and
- assure transparency and accountability in the expenditure of public funds.

# The Office of Innovation & Investment (I&I) supports the DCED mission by...

providing funding, partnerships and technical assistance to stimulate and support economic development and job growth in Pennsylvania.

#### **1&I Focus**

#### In FY2012-13, under Gov. Corbett's leadership, DCED:

- Encouraged innovation that is both effective and well executed.
- Streamlined operations.
- Capitalized on technology.
- Improved communications and customer services.

#### **Policy Priorities Under the Corbett Administration**














#### Office of Innovation & Investment







#### **DCED Role / Value Proposition**

#### In FY2012-13, under Gov. Corbett's leadership, DCED:

- Helped create & retain 150,000 private sector jobs through its various business assistance programs (including jobs pledged to be created/retained).
- Told the story about Pennsylvania's improved tax climate and economic environment.
- Helped communities emerge from the recession to be vibrant centers of economic growth and quality of life.

#### **DCED Partners Recognized as National Leaders**





Keystone Opportunity Zones (KOZs)

Pennsylvania Community Development Bank Loan Program (PCD Bank)

Life Science Greenhouses (LSGs)



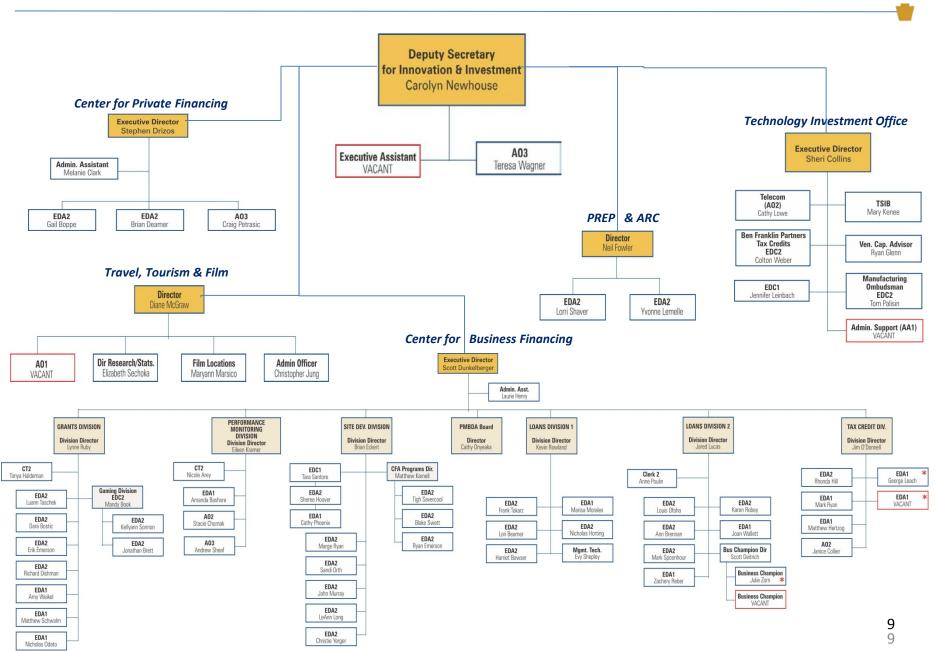




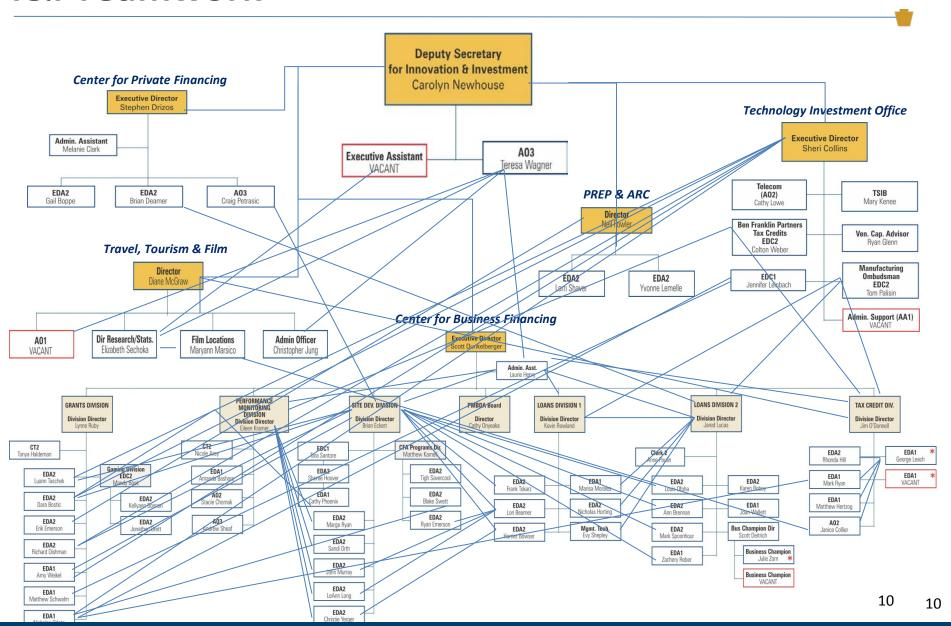
#### **I&I** Departments



#### **I&I Organization Chart**




#### **I&I Teamwork**



Each analyst works on an average of Six different programs.

#### **I&I** Team

# 85+ Strong



### 1,000+ years

of state experience & institutional knowledge

### **500+ years**

of economic development experience



Processed more than

10,000 applications



#### **I&I Programs**

- Abandoned Mine Drainage Abatement & Treatment (AMDATP) (Act 13, CFA)
- 2. Alternative & Clean Energy (ACE, CFA)
- 3. Appalachian Regional Commission (ARC)
- 4. Baseline Water Quality Data (Act 13, CFA)
- 5. Ben Franklin Technology Partner's Challenge Grant & Altern Energy Dev Prog (AEDP)
- 6. BFTDA Venture Capital Investment Program
- 7. BFTDA -Technology Development Grant
- 8. BFTDA University Research Commercialization
- 9. Broadband Outreach & Aggregation Fund
- 10. Building PA (CFA)
- 11. Business in our Sites (CFA)
- 12. Community Development Bank (PCD Bank)
- 13. Community Economic Development Loan
- 14. D2PA
- Educational Improvement Tax Credit Program (EITC)
- 16. Export Finance Program
- 17. Film Tax Credit Program
- 18. First Industries Agriculture Loan and Loan Guarantee (CFA)
- 19. First Industries Tourism Loan and Loan Guarantee (CFA)
- 20. Gaming Economic Development & Tourism Fund-Allegheny County (CFA)
- 21. Greenways, Trails & Recreation Program (Act 13, CFA)
- 22. H2O PA Flood Control (CFA)
- 23. H2O PA High Hazard /High Hazard Unsafe Dams (CFA)
- 24. H2O PA Water Supply, Sanitary Sewer & Storm

- Water Projects (CFA)
- 25. High Performance Building Program (HPB, CFA)
- 26. Historic Preservation Tax Credit
- 27. Industrial Sites Reuse Program (ISRP)
- 28. Infrastructure & Facilities Improvement Program (IFIP)
- 29. Infrastructure Development Program -IDP
- 30. Job Creation Tax Credits (JCTC)
- 31. Keystone Innovation Network (KIN)
- 32. Keystone Innovation Zone Tax Credit Program
- 33. Keystone Opportunity Zones (KOZ)
- 34. Keystone Special Development Zone (KSDZ)
- 35. Life Science Greenhouses
- 36. Local Share Accounts (Luzerne, Monroe, Washington Counties) (CFA)
- 37. MFI F
- 38. New PA Venture Capital Investment (CFA)
- New Pennsylvania Venture Guarantee Program (CFA)
- 40. Next Generation Farmer Loan Program
- 41. Opportunity Scholarship Tax Credit Program (OSTC)
- 42. Orphan or Abandoned Well Plugging Program (Act 13, CFA)
- 43. PA Infrastructure Bank (PIB) (PennDOT)
- 44. Pennsylvania Capital Access Program (PennCap)
- 45. Pennsylvania Economic Development Financing Authority (PEDFA)
- 46. Pennsylvania First
- 47. Pennsylvania Infrastructure Investment Authority (PennVEST)
- 48. Pennsylvania Infrastructure Technology Alliance

(PITA)

- 49. PA Industrial Development Authority (PIDA)
- 50. PA Minority Business Development Authority (PMBDA)
- 51. Pollution Prevention Assistance Account
- 52. Powdered Metals
- 53. Promoting Employment Across Pennsylvania (PEP) Program
- 54. Partnerships for Regional Economic Performance (PREP)
- 55. Regional Investment Marketing (RIM)
- 56. Renewable Energy Program -- Geothermal & Wind (CFA)
- 57. Research and Development Tax Credit
- 58. Second Stage Loan and Loan Guarantee Program (CFA)
- 59. Small Business First (SBF)
- 60. Solar Energy Program (SEP, CFA)
- 61. State Small Business Credit Initiative (SSBCI)
- 62. Tax Increment Financing Guarantee (TIF, CFA)
- 63. The PA Regional Center-New American Development Fund
- 64. Tobacco Settlement Investment Board (TSIB)
- 65. Tourism Accredited Zoos Program
- 66. Water Supply and Wastewater Infrastructure Program (PennWorks, CFA)
- 67. Watershed Restoration Protection Program (Act 13, CFA)
- 68. WEDnetPA Guaranteed Free Training Program

#### **New Programs**

#### Now Showing ...

- 1. Opportunity Scholarship Tax Credit (OSTC)
- 2. Local Share Account Montgomery County
- 3. Local Share Account Fayette County
- 4. Act 13's Abandoned Mine Drainage Abatement & Treatment
- 5. Act 13's Baseline Water Quality Data
- 6. Act 13's Flood Mitigation
- 7. Act 13's Greenways, Trails & Recreation
- 8. Act 13's Orphan or Abandoned Well Plugging
- 9. Act 13's Watershed Restoration & Protection
- 10. Job Partnership Fund
- 11. Act 13's Sewage Facilities
- 12. Historical Preservation Tax Credit
- 13. Multimodal Transportation Fund
- 14. Small Water and Sewer Projects Program

#### **Coming Soon ...**

15. Innovate in PA

#### **I&I Program Overview**





68

economic development programs



Restored

\$2.3+ million

in funds back to Commonwealth through monitoring



\$2.248 billion in projects

Data covers FY 2012-13 14

#### **Pro-Job Creation Policies & Impact**

During this term & under Governor Corbett's leadership,

DCED:



69,159

**Businesses Assisted** 



331,653

Jobs Retained/ Pledged to be Retained



138,300

Jobs Created/
Pledged to be
Created



\$16.67 B

Private/Public Funds Leveraged



**505** 

New Technology Companies Established

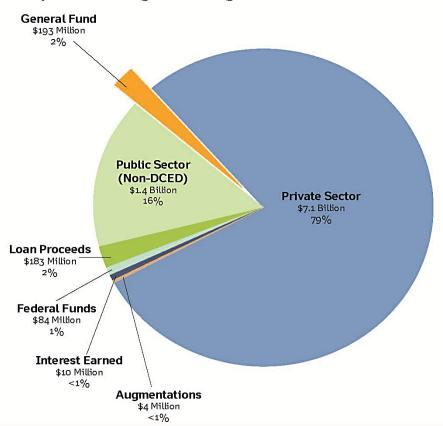


133,929

Persons Receiving
Job Training
(GFT/WEDNet)

# DCED is a Great Investment

#### **Capital Leveraged Through DCED Investments**




DCED's budget represents only 2% of the total capital generated by its programs.

DCED is <1% of the Pennsylvania general fund budget.

#### **Realizing Efficiencies**

#### Governor Corbett's Vision for Consolidating and Streamlining Economic Development Tools

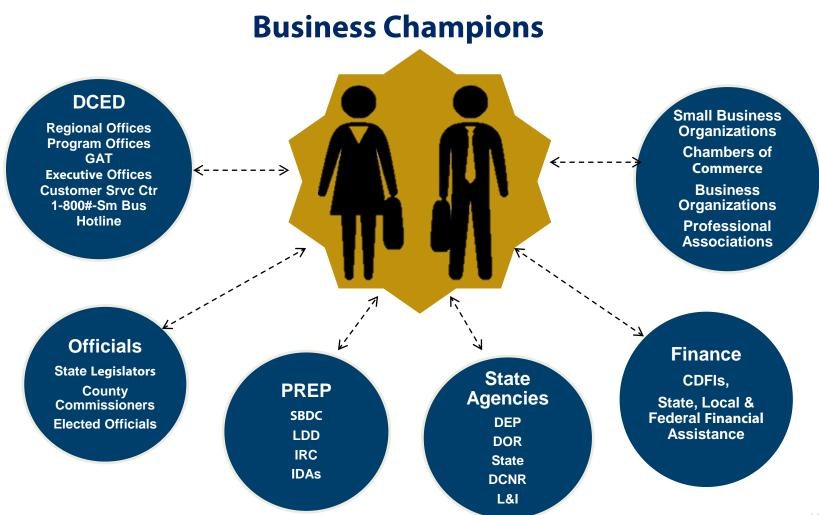


#### **Efficiencies**

- DCED reduced the number of programs by 43 percent (120 to 68).
- DCED has decreased funding and staff by 39 percent.
- DCED's I&I staff now are cross-trained on an average of six programs (versus one to two).
- I&I is now administering ten new programs with no additional staff or increase in GGO.

#### **Small Business Champion Network**

# Fulfilling Governor Corbett's pledge to support small businesses.



#### **PA First**



# Consolidated & customized 3 programs...



**Requires** 

10:1

private investment along with job creation requirement

- Job Training Program (CJT/ WEDnet)
- Infrastructure Development Program (IDP)
- Opportunity Grant Program (OGP)

#### **PA First**

# Critical economic development tool supporting business attraction and expansion.



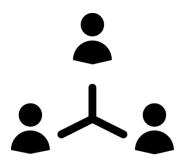
### **Funding**

\$39.5 million



### **Type**

- Loan
- Loan Guarantee
- Grant



## **Applicant**

- Business
- Municipality
- Authority
- IndustrialDevelopmentAuthority (IDA)
- Local Development District (LDD)



#### Uses

- Acquisition
- Renovations
- Equipment
- Capital
- Training
- Assessments
  - Remediation etc.

#### Partnerships for Regional Economic Performance

"PREP" represents the largest, coordinated economic development delivery system in the commonwealth, with more than 100 partners statewide, including:

- Small Business Development Centers (SBDCs)
- Local Development Districts (LDDs)
- Industrial Resource Centers (IRCs)
- Industrial Development Organizations (IDCs, EDCs, etc.)
- Others (aka non-funded partners)



#### PREP - Return on Investment

# Supporting the continual growth of business and industry in Pennsylvania

42,986

Total Jobs Pledged to be Created & Retained

2.36 Billion

Total Private/Public Funds Leveraged 18,288

Businesses Assisted 25,026\*

Workforce: # of Employees Trained

- Helped start over 650 <u>new</u> businesses and create over \$300 million dollars of new investment, including over \$100 million in new equipment.
- \*\$2.5 billion in sales, which includes over \$1.1 billion in <u>international</u> sales and over \$670 million in government contracts.
- Over \$680 million of the \$2.5 billion was in new sales, of which \$228 million was in the manufacturing sector.

#### **Keystone Opportunity Zones**

#### 15 New KOEZ Designations



New designations were approved in November 2013

- Create economic impacts from deteriorated, underutilized, unoccupied parcels
- KOEZ is not less than 10 acres, not greater than 350 acres, in the aggregate
- Occupied parcels with \$500M investment and 1,000 fulltime jobs retained/created
- 10 years; following approval of designation
- 15-year zone to occupied parcels with \$1B investment and 400 new permanent, full-time jobs

#### Innovate in PA

# Accelerating high-wage, sustainable job creation in emerging high-growth PA companies.



#### **Funding**

\$100 million

to be sold to raise approx. \$75-85m



#### **Type**

Various investments, loans, etc.



#### **Deployed**

Through partners
BFTDA, BFTP,
Greenhouses



#### Uses

Investments into early-stage companies

"The second-largest state investment in technology-based economic development in the nation"

— State Science Technology Institute Weekly Digest

### Vision for the future — just around the corner

#### **Budget**



# **Governor's Budget 2014/15 Fiscal Year**



Marketing to Attract Tourists

\$3,806,000

Pennsylvania First

\$42,500,000

Partnerships for Regional Economic Performance (PREP)

\$12,380,000

Continued focus on JOBS1st PA in the areas of:

Make It in PA and Talented Workers

## Pennsylvania Manufacturing Strength

- "Offshoring by US companies have significantly <u>decreased</u> in recent years." – TD Economics
- PA manufacturing weekly wages have increased 18% since 2009.
- PA manufacturing jobs have been <u>increasing</u> as the state economy began recovering in 2010. More than 3,300 new jobs, compared to a prior decade of employment decline.
- PA manufacturing output <u>increased</u> over 5% since 2011 especially in capital intensive technology sectors.

## **Key Factors**

- Wage and benefit increases in China
- High product rejection and poor quality
- Minimal cost savings
- Automation
- Rising income levels

### Pennsylvania's Competitive Advantage

- Low-cost energy
- Pennsylvania's keystone location
- Transportation infrastructure
- Closing gaps in supply chains
- Skilled workforce

# What is Reshoring?

The term is known by many names: "Backshoring, Onshoring, Insourcing, Reshoring"

- Bringing back the manufacture of products, personnel and services that will be sold or assembled in the U.S.
- AND, the domestic sourcing of currently-imported supply chain inputs.
- AND, the attraction of foreign manufacturers to move their production to Pennsylvania.



### **Coordination with Walmart**

- "Made in America" campaign
- Orlando and Denver reshoring summits
- American Manufacturing Department



#### DCED/Regional Economic Partner Reshoring Plan

- Inventory of available resources
- Reshoring cluster summits
- Reshoring website portal
- Outreach
- Total Cost of Ownership consulting

# **Governor's Budget Proposal**



# **Potential For Reshoring**

- Reshoring is expected to add <u>2.5 million to 5 million</u>
   manufacturing jobs by 2020. Boston Consulting Group
- "We expect net labor costs for manufacturing in China and the U.S. to converge by around 2015" & "take a hard look at the total costs." - Boston Consulting Group
- 61% of larger companies surveyed "are considering bringing manufacturing back to the U.S." (MIT forum for Supply Chain Innovation 1Q12)
- 40% of contract manufacturers have done reshoring work this year. (MFG.com 4/12)
- 78 % of US Customers view "Made in America Favorably" (2012) up from 58% in 2010.

#### **Successful PA Reshoring Projects**



















# Pennsylvania Military Community Protection Commission

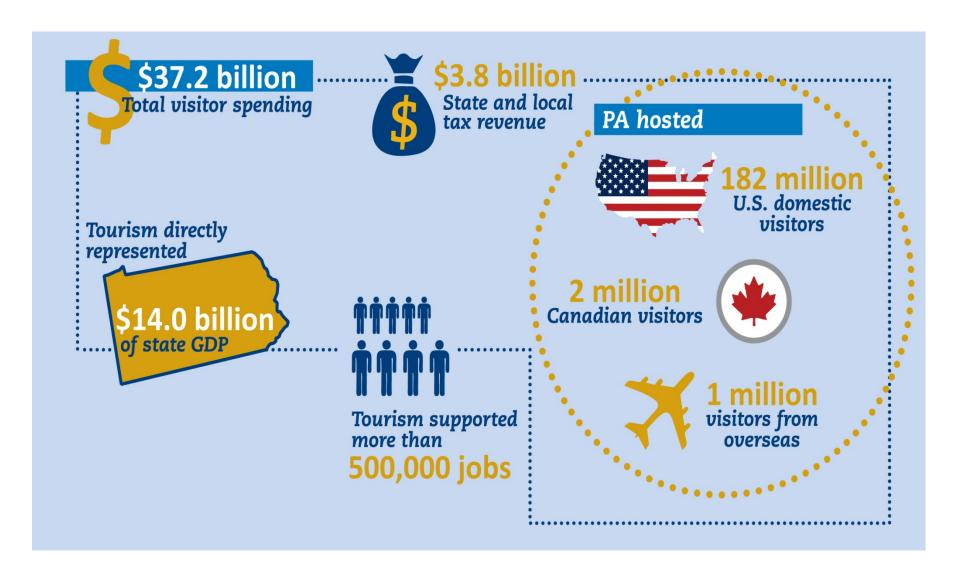
# The Economic Impacts of Tourism

#### **PA Tourism**

# **Tourism By The Numbers**

- Tourism IS economic development.
  - **\$38.4 billion** Total Visitor Spending (2012)
  - **\$4.0 billion** in state and local tax revenues generated annually by PA's travel and tourism industry.
  - **29.1 million** hotel rooms sold in PA in 2013, generating **\$3.2 billion** in hotel room revenues (increase of 1.7%)
  - **\$1.5 billion** invested in machinery and equipment, and construction projects in PA annually.
  - **298,200** PA jobs directly linked to travel and tourism.
  - **471,000** PA jobs were supported via the tourism industry
  - **\$3.7 billion** spent in PA by visitors from international markets.

#### **PA Tourism**



#### **PA Tourism**

# 2013 Hotel Performance Indicators Percent Change from 2012

STATE	Tourism Marketing Budget	Hotel Rooms Sold	Average Daily Room Rate (ADR)	Room Revenues
California	\$50 million	3.1%	5.6%	8.9%
Connecticut	\$15 million	1.8%	3.2%	5.0%
Florida	\$64 million	3.5%	4.6%	8.2%
Massachusetts	\$13.6 million	2.2%	3.6%	5.9%
Michigan	\$31 million	2.7%	4.5%	7.3%
New York	\$60 million	2.8%	3.4%	6.3%
Pennsylvania	~\$2 million	0.1%	1.6%	1.7%
US AVERAGE		2.2%	3.9%	6.2%

Source: STR, Inc. All rights reserved.

#### PA Tourism Partnership (PTP)

Using synergy to achieve a more competitive position in tourism markets.

#### **PA Partners:**

- State Tourism Office
- PATT
- Team PA

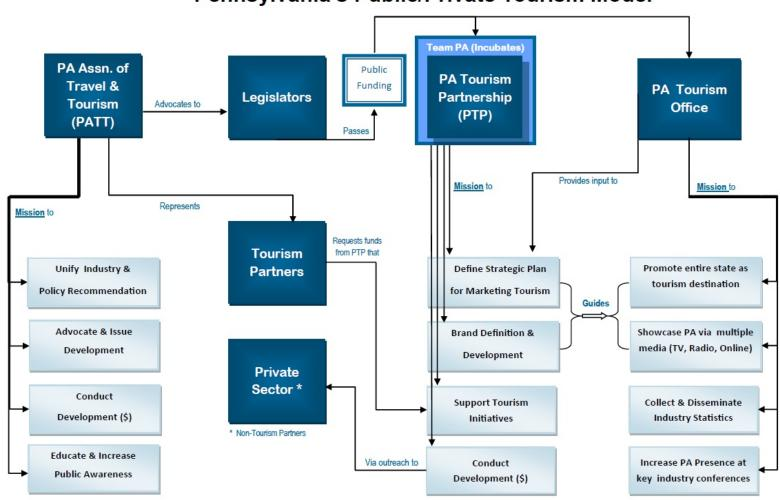
A public private partnership for tourism.



#### PA Tourism Partnership (PTP)

#### Pennsylvania Tourism Partnership

Pennsylvania's Public/Private Tourism Model



#### **PENNSYLVANIA Awards & Recognition**

**Gov. Corbett Named 2013 BIO Governor of the Year** 

Gov. Corbett Received "A" on 2012 Fiscal Policy Report Card













#### DCED Success Stories of the Corbett Administration



Philadelphia County

3,965 \$1.19b

Jobs created/ Total project retained cost



EAST PENN manufacturing co., inc.

**Berks County** 

5,644 \$50m

Jobs created/ retained

Total project cost



Philadelphia & Lancaster Counties

4,244

\$210m

Jobs created/ retained

Total project cost



Allegheny County

**500** 

\$14m

Jobs created/ retained

Total project cost

# How you can help businesses in PA